EXTERIOR CLADDING BEAUTY OF WOOD AND STRENGTH OF STEEL





SAMRAT PLYWOOD LIMITED

SCO No. 827, 1st Floor, NAC Manimajra, Chandigarh - 160101 M : +91 8195960111 T : +91 172 4590713 E : admin@samratply.in www.samratply.in Follow us on **f**



Exterior

 \bigcirc

0

0

5

THE MODERN FACADE

Scan this QR code with your smartphone to explore more.



BEAUTY OF WOOD AND STRENGTH OF STEEL





A brand name known and grown for more than three decades in the industry, SAMRAT.

Established in the year 1988, Samrat has come a long way on the path to success to be one of the top five players in the Plywood and Mica Industry. The company has 3 state of the art manufacturing facilities across the country manufacturing products of global standards. We strive to deliver the best quality products in the industry and our efforts towards the best quality standards have brought us into compliance with BIS, FSC and CE.

Having a legacy of over 30 years and presence in over 300 cities across the globe, Samrat has been offering products of finesse quality to its customers, in India and the International Markets.


We endeavor to be one of the most competitive business houses with emphasis on efficiency in operations, reliability for customers and thrust on development. Our progressive thinking and creative approach is what makes us stand out from the crowd.

Samrat's product basket includes a variety of Products comprising of

- ♂ Decorative Laminates
- 𝒮 Unicore Laminates
- Solution Post forming laminates
- ∅ Digital laminates
- 𝒮 Anti finger print laminates
- 𝒮 Antibacterial laminates
- 𝒮 Fire Retardant laminates
- 𝒮 Flicker Laminates
- 𝒮 Metallic Laminates
- ∅ Exterior Cladding

- 𝒮 Interior Cladding
- 𝒮 Designer Door Skins
- 🕥 Digital Door Skins
- 𝒮 Calibrated Plywood
- 𝒮 Myriad Plywood
- 𝒮 Block boards
- 𝒮 Shuttering Plywood
- 𝒮 Decorative Veneers
- 𝒮 Commercial Plywood
- 𝒮 Flush Doors

SAMRAT's commitment to customer satisfaction has made it the first choice of the Smart Customers.



What makes Samrat Exterior Cladding special

Introducing the all new innovation from house of Samrat, Special fade resistance range of Exterior Cladding to withstand the adverse action of atmospheric Ultra Voilet Rays and exterior atmospheric effects with minimum fading of colours.

These cladding are strong, self supporting and durable, promising incredible value and trendy designes, paired with greater durability which allows your outdoors to withstand the weather and withering effects.

Versatile, durable and practical, Samrat Exterior Cladding are ideal for facades, balconies, outdoor furniture and other exterior applications, Samrat's high quality Exterior Cladding are available in large format panels for cladding balconies and building facades.

Enveloped with Samrat's perfection, your building will cast an unforgettable impression ever time.





MANUFACTURED WITH ONLY



EUROPEAN DESIGN PAPERS





Beauty of Wood & Strength of Steel

CLADAGE ADVANTAGE



Borer Free



Termite Free



Resistance to Natural Elements





₹

Cost Effective






Satisfaction Guaranteed





2221 SF >> Trendy Wood







2222 SF >> Traventino Marble



2204 SF >> Original Pine





990 SF >> Classic Burnt Wood







992 SF >> Knotty Walnut Plank





991 SF >> Oak Lines



993 SF >> Classic Walnut





713 SF >> Burnt Flowery Teak







714 SF >> Dark Flowery Teak





712 SF >> Walnut Plank




780 SF >> Smoked Plank





763 SF >> Dark Charm







783 SF >> Blue Wood






453 SF >> Wisconsin Walnut




454 SF >> American Elm





5110 SF >> Brunt Wood











484 SF >> Canyon Monument Oak



494 SF >> Grey Monument Oak





847 SF >> Choco Wood







861 SF >> Highway Gloss






583 SF >> Princess Walnut



613 SF >> Smoked Hazel Nut





497 SF >> Italian Granite








498 SF >> Light Granite






663 SF >> White Stone



662 SF >> Black Stone






806 MB >> White Concrete







CLASSIC SOLIDS



1 101 SF White 33 2 102 SF Frosty White 33 3 123 SF Boby Pink 33 4 127 SF Deep Red 33 5 136 SF Orrange Red 33 6 145 SF Orrange Red 33 7 147 SF Bright Yellow 33 31 151 SF Orrange Red 33 9 184 SF Coffee 33 10 200 SF Black 33 11 201 SF Parrot Green 33 13 204 SF Orive 33 14 205 SF Blue 33 15 206 SF Dark Blue 33 14 205 SF Grey Blue 33 15 206 SF Dark Blue 33 16 207 SF Sce Blue 33 17 208 SF<	N	Sr. NO.	DESIGN NO.	FINISH	DESIGN NAME	PAGE NO.	Sr. NO.	DESIGN NO.	FINISH	DESIGN NAME	PAGE NO.
3 123 SF Boby Pink 33 4 127 SF Deep Red 33 5 136 SF Dark Blue 33 6 145 SF Orange Red 33 7 147 SF Bright Yellow 33 8 151 SF Green 33 9 184 SF Coffee 33 10 200 SF Black 33 11 201 SF Parrot Green 33 32 77.4 SF Black 33 10 200 SF Black 33 11 201 SF Parrot Green 33 33 763 SF Smoked Hazel Nut 12 12 202 SF Olive 33 34 780 SF Smoked Plank 14 11 201 SF Military Green 33 35 783 SF Blue Wood 16 12 202 SF Dark Blue <td></td> <td>1</td> <td>101</td> <td>SF</td> <td>White</td> <td>33</td> <td>25</td> <td>498</td> <td>SF</td> <td>Light Granite</td> <td>28</td>		1	101	SF	White	33	25	498	SF	Light Granite	28
4 127 SF Deep Red 33 5 136 SF Dark Blue 33 6 145 SF Orange Red 33 7 147 SF Bright Yellow 33 31 713 SF Burnt Flowery Teak 11 8 151 SF Green 33 9 184 SF Coffee 33 10 200 SF Black 33 11 201 SF Parrot Green 33 12 202 SF Olive 33 13 204 SF Greey Blue 33 14 205 SF Dark Blue 33 15 206 SF Dark Blue 33 16 207 SF See Blue 33 18 211 SF Deep Red 33 19 212 SF Mochaccino 33 19 212 SF Mochaccino 33 19 212		2	102	SF	Frosty White	33	26	583	SF	Princess Walnut	25
5 136 SF Dark Blue 33 29 663 SF White Stone 29 6 145 SF Orange Red 33 30 712 SF Walnut Plank 13 7 147 SF Bright Yellow 33 31 713 SF Burnt Flowery Teak 11 8 151 SF Green 33 32 714 SF Dark Charm 15 9 184 SF Coffee 33 33 763 SF Dark Charm 15 10 200 SF Black 33 34 780 SF Smoked Plank 14 11 201 SF Orive 33 35 783 SF Blue Wood 16 12 202 SF Olive 33 36 806 MB White Concrete 32 13 204 SF Dark Blue 33 33 36 817 SF Choco Wood 23 15 206 SF D		3	123	SF	Baby Pink	33	27	613	SF	Smoked Hazel Nut	26
1 11		4	127	SF	Deep Red	33	28	662	SF	Black Stone	30
7 147 SF Bright Yellow 33 8 151 SF Green 33 9 184 SF Coffee 33 10 200 SF Black 33 11 201 SF Parrot Green 33 12 202 SF Olive 33 13 204 SF Military Green 33 14 205 SF Grey Blue 33 15 206 SF Dark Blue 33 16 207 SF Sea Blue 33 16 207 SF Sea Blue 33 18 211 SF Deep Red 33 19 212 SF Mochaccino 33 20 453 SF American Elm 18 21 454 SF American Elm 18 22 484 SF Canyon Monument Oak 21 24 494 SF Grey Monument Oak 21 24		5	136	SF	Dark Blue	33	29	663	SF	White Stone	29
8 151 SF Green 33 32 714 SF Dark Flowery Teak 12 9 184 SF Coffee 33 33 763 SF Dark Flowery Teak 12 10 200 SF Black 33 33 763 SF Dark Charm 15 10 200 SF Black 33 34 780 SF Smoked Plank 14 11 201 SF Parrot Green 33 35 783 SF Blue Wood 16 12 202 SF Olive 33 36 806 MB White Concrete 31 13 204 SF Maillany Green 33 38 847 SF Choco Wood 23 14 205 SF Dark Blue 33 39 861 SF Highway Gloss 24 16 207 SF Sea Blue 33 41 <td< td=""><td></td><td>6</td><td>145</td><td>SF</td><td>Orange Red</td><td>33</td><td>30</td><td>712</td><td>SF</td><td>Walnut Plank</td><td>13</td></td<>		6	145	SF	Orange Red	33	30	712	SF	Walnut Plank	13
9 184 SF Coffee 33 33 763 SF Dark Charm 15 10 200 SF Black 33 34 780 SF Dark Charm 15 11 201 SF Parrot Green 33 34 780 SF Smoked Plank 14 11 201 SF Parrot Green 33 35 783 SF Blue Wood 16 12 202 SF Olive 33 36 806 MB White Concrete 31 13 204 SF Military Green 33 37 807 MB Grey Concrete 32 14 205 SF Grey Blue 33 33 34 99 SF Choco Wood 23 15 206 SF Dark Blue 33 40 990 SF Classic Burnt Wood 7 17 208 SF Taupe 33 41 991 SF Oak Lines 9 18 211 SF		7	147	SF	Bright Yellow	33	31	713	SF	Burnt Flowery Teak	11
10 200 SF Black 33 11 201 SF Parrot Green 33 12 202 SF Olive 33 13 204 SF Military Green 33 14 205 SF Grey Blue 33 15 206 SF Dark Blue 33 16 207 SF Sea Blue 33 16 207 SF Sea Blue 33 18 211 SF Deep Red 33 19 212 SF Mochaccino 33 20 453 SF Mochaccino 33 21 454 SF American Elm 18 22 484 SF Canyon Monument Oak 21 23 494 SF Grey Monument Oak 21		8	151	SF	Green	33	32	714	SF	Dark Flowery Teak	12
11 201 SF Parrot Green 33 12 202 SF Olive 33 13 204 SF Military Green 33 14 205 SF Grey Blue 33 15 206 SF Dark Blue 33 16 207 SF Sea Blue 33 18 211 SF Deep Red 33 19 212 SF Misconsin Walnut 17 20 453 SF American Elm 18 21 454 SF American Elm 18 22 484 SF Canyon Monument Oak 21 23 494 SF Grey Monument Oak 21		9	184	SF	Coffee	33	33	763	SF	Dark Charm	15
12 202 SF Olive 33 13 204 SF Military Green 33 14 205 SF Grey Blue 33 15 206 SF Dark Blue 33 16 207 SF Sea Blue 33 17 208 SF Taupe 33 18 211 SF Deep Red 33 19 212 SF Misconsin Walnut 17 21 454 SF American Elm 18 22 484 SF Canyon Monument Oak 21 23 494 SF Grey Monument Oak 21		10	200	SF	Black	33	34	780	SF	Smoked Plank	14
13 204 SF Military Green 33 14 205 SF Grey Blue 33 15 206 SF Dark Blue 33 16 207 SF Sea Blue 33 17 208 SF Taupe 33 18 211 SF Deep Red 33 19 212 SF Microsin Walnut 17 21 454 SF Canyon Monument Oak 21 22 484 SF Grey Monument Oak 21 23 494 SF Grey Monument Oak 22		11	201	SF	Parrot Green	33	35	783	SF	Blue Wood	16
14 205 SF Grey Blue 33 38 847 SF Choco Wood 23 15 206 SF Dark Blue 33 39 861 SF Highway Gloss 24 16 207 SF Sea Blue 33 40 990 SF Classic Burnt Wood 7 17 208 SF Taupe 33 41 991 SF Oak Lines 9 18 211 SF Deep Red 33 42 992 SF Knotty Walnut Plank 8 19 212 SF Mochaccino 33 43 993 SF Classic Walnut 10 20 453 SF Wisconsin Walnut 17 44 2204 SF Original Pine 5 21 454 SF Canyon Monument Oak 21 46 2222 SF Traventino Marble 4 23 494 SF Grey Monument Oak <		12	202	SF	Olive	33	36	806	MB	White Concrete	31
15 206 SF Dark Blue 33 16 207 SF Sea Blue 33 17 208 SF Taupe 33 18 211 SF Deep Red 33 19 212 SF Mochaccino 33 201 453 SF American Elm 18 22 484 SF Canyon Monument Oak 21 484 SF Grey Monument Oak 21 494 SF Grey Monument Oak 22		13	204	SF	Military Green	33	37	807	MB	Grey Concrete	32
16207SFSea Blue3317208SFTaupe3318211SFDeep Red3319212SFMochaccino3320453SFWisconsin Walnut1721454SFAmerican Elm1822484SFCanyon Monument Oak2123494SFGrey Monument Oak22		14	205	SF	Grey Blue	33	38	847	SF	Choco Wood	23
17208SFTaupe3341991SFOak Lines918211SFDeep Red3342992SFKnotty Walnut Plank819212SFMochaccino3343993SFClassic Walnut1020453SFWisconsin Walnut17442204SFOriginal Pine521454SFAmerican Elm18452221SFTrendy Wood122484SFCanyon Monument Oak21462222SFTraventino Marble423494SFGrey Monument Oak22475110SFBrunt Wood19		15	206	SF	Dark Blue	33	39	861	SF	Highway Gloss	24
18211SFDeep Red3319212SFMochaccino3320453SFWisconsin Walnut1721454SFAmerican Elm1822484SFCanyon Monument Oak2123494SFGrey Monument Oak22494SFBrunt Wood19		16	207	SF	Sea Blue	33	40	990	SF	Classic Burnt Wood	7
19212SFMochaccino3343993SFClassic Walnut1020453SFWisconsin Walnut17442204SFOriginal Pine521454SFAmerican Elm18452221SFTrendy Wood122484SFCanyon Monument Oak21462222SFTraventino Marble423494SFGrey Monument Oak22475110SFBrunt Wood19		17	208	SF	Taupe	33	41	991	SF	Oak Lines	9
20453SFWisconsin Walnut17442204SFOriginal Pine521454SFAmerican Elm18452221SFTrendy Wood122484SFCanyon Monument Oak21462222SFTraventino Marble423494SFGrey Monument Oak22475110SFBrunt Wood19		18	211	SF	Deep Red	33	42	992	SF	Knotty Walnut Plank	8
21454SFAmerican Elm18452221SFTrendy Wood122484SFCanyon Monument Oak21462222SFTraventino Marble423494SFGrey Monument Oak22475110SFBrunt Wood19		19	212	SF	Mochaccino	33	43	993	SF	Classic Walnut	10
22484SFCanyon Monument Oak21462222SFTraventino Marble423494SFGrey Monument Oak22475110SFBrunt Wood19		20	453	SF	Wisconsin Walnut	17	44	2204	SF	Original Pine	5
23494SFGrey Monument Oak22475110SFBrunt Wood19		21	454	SF	American Elm	18	45	2221	SF	Trendy Wood	1
		22	484	SF	Canyon Monument Oak	21	46	2222	SF	Traventino Marble	4
24497SFItalian Granite27487722SFHasting Sandal20		23	494	SF	Grey Monument Oak	22	47	5110	SF	Brunt Wood	19
		24	497	SF	Italian Granite	27	48	7722	SF	Hasting Sandal	20

TECHNICAL SPECIFICATIONS

SL. No.	PROPERTIES	TEST METHOD	ATTRIBUTES OF PERFORMANCE	UNIT OF MEASUREMENT	RESULTS (AS PER EN 438-7)
1	DIMENSIONAL PROPERTIES				
1.1	Thickness	EN 438-2.5	Thickness tolerance	6 mm	5≪T < 8:⊧0,4
1.2	Size	EN 438-2.6	Length and width	8	+10 / - 0
1.3	Straightness of edges	EN 438-2.7	Straightness of edges	mm/m	≤1,5
1.4	Squareness	EN 438-2.8	Squareness	mm/m	≤1,5
1.5	Flatness	EN 438-2.9	Flatness (measured on full size sheet).	mm/m	2,0≤T < 6, 0 :8
2	PHYSICAL PROPERTIES				
2.1	Flexural Modulus	EN ISO 1 78	Stress	Μρα	≥ 9000
2.2	Flexural Strength	EN ISO 1 78	Stress	Μρα	≥ 80
2.3	Tensile Strength	EN ISO 527-2	Stress	Μρα	≥ 60
2.4	Density	EN ISO 1183	Density	gm/cm³	≥ 1,35
2.5	Resistance to impact with	EN 438-2.21	Indent. dia 10mm 2 \leq T< 6mm Drop Height	min.	≥ 1400
2.5	large diameter ball		Indent. dia 10mm T≥ 6mm - Drop Height	min.	≥ 1800
		EN 438-2.15	Mass increase −2 ≤ T< 5mm	max. %	EGS/EDS- ≤7, EGS/EDS- ≤10
2.6	Resistance to Wet Conditions		Mass increase -2 \ge T< 5mm	max. %	EGS/EDS- ≤5 , EGS/EDS- ≤8
			Appearance	Rating	≥ 4
			Cumulative dimensional change- 2	Longitudinal %	≪0,40
2.7	Dimensional stability at	EN 438-2.17	< T< 5mm	Transversal %	≪0,80
2.7	elevated temperatures		Cumulative dimensional change- 2	Longitudinal %	≪0,30
			≥ T< 5mm	Transversal %	≪0,60
3					
3.1	Resistance to Climatic Shock	EN 438-2.19	Thermal Shock Resistance - Appearance	Rating	≥ 4
3.2	Resistance to Artificial Weathering	EN 438-2.29	Contrast	Grey scale rating	≥ 3

